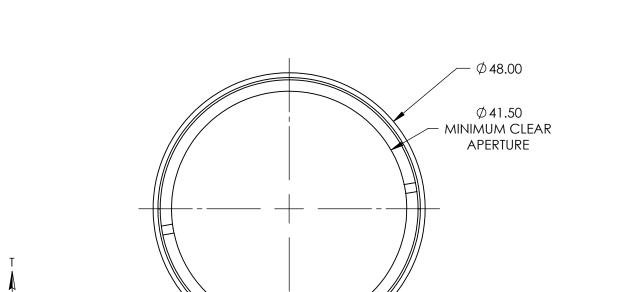
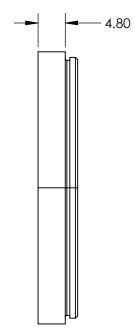
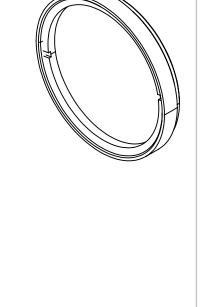
FOR INFORMATION ONLY: DO NOT MANUFACTURE PARTS TO THIS DRAWING







IMAGING FILTER

REV. A	VALUE	
CENTER WAVELENGTH (CWL)	325 ± 2nm	
FULL WIDTH HALF MAX (FWHM)	106 ± 2nm	
AVERAGE TRANSMISSION (%)	≥75	
BLOCKING	200 - 650	
SURFACE QUALITY	80-50	
CONSTRUCTION	MOUNTED IN BLACK ANODIZED ALUMINUM RING	
COATING TYPE	HARD COATED	
DURABILITY	MIL-C-48497A, SECT. 3.4.1	
ENVIRONMENTAL	MIL-STD-801F, SECT. 507.4	

SPECIFICATIONS SUBJECT TO CHANGE WITHOUT NOTICE DIMENSIONS ARE FOR REFERENCE ONLY



·	THIRD ANGLE PROJECTION		TITLE	NUV M46.0 X 0.75 IMAGING FILTER	
	ALL DIMS IN	mm	DWG NO	89760	SHEET 1 OF 1