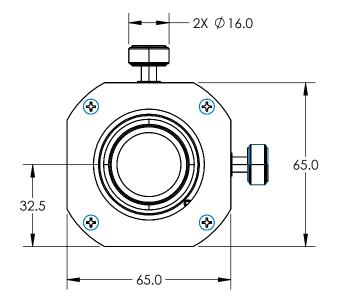
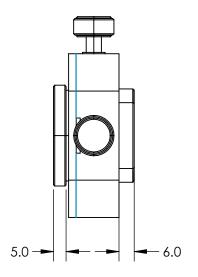
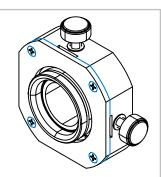
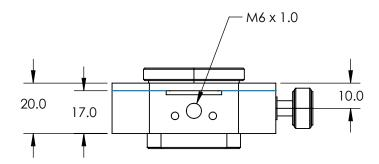
NOTES:

1. ROHS COMPLIANT









SPECIFICATIONS SUBJECT TO CHANGE WITHOUT NOTICE DIMENSIONS ARE FOR REFERENCE ONLY

FOR INFORMATION ONLY: DO NOT MANUFACTURE PARTS TO THIS DRAWING

SIZE OF COMPATIBLE OPTICS (mm)	1" x 32 TPI (C-Mount)
CLEAR APERTURE	1" x 32 TPI



THIRD ANGLE PROJECTION	♦ 	TITLE	C-Mount, X-Y-Z Iranslating Optic Mo	unt
ALL DIMS IN	mm	DWG NO	87210	SHEET 1 OF 1