## TECHSPEC® CompactTL™ TELECENTRIC LENSES #33-096 • f/11.2

TECHSPEC® CompactTL™ Telecentric Lenses are designed for applications with tight space constraints due to their ultra-compact design. These lenses feature a 2/3″ sensor format and a variety of different working distance and magnification options. From single unit to high volume implementation, these lenses provide a great price to performance ratio. TECHSPEC® CompactTL™ Telecentric Lenses are perfect for integration into gauging systems due to their excellent telecentricity and low distortion.



Primary Magnification:	1X			
Working Distance <sup>1</sup> :	220mm			
Depth of Field <sup>2</sup> :	±0.6mm at f/10 (20% @ 20 lp/mm)			
Max. Sensor Format:	2/3"			
Camera Mount:	C-Mount			
Aperture (f/#):	f/11.2			
Distortion %:	<0.025%			
Object Space NA:	0.044			

Telecentricity:	<0.013°			
Туре:	Telecentric Lens			
Length:	166.48mm			
Front Diameter:	36mm			
Weight:	131g			
RoHS:	Compliant			
Number of Elements (Groups):	5 (4)			
AR Coating:	MgF <sub>2</sub> (400-700nm)			

<sup>1.</sup> From front housing 2. Image space MTF contrast

At 220mm W.D.							
Sensor Size	1/4"	1/3"	1/2.5"	1/2"	1/1.8"	2/3"	
Field Of View <sup>3</sup>	3.6mm	4.8mm	5.8mm	6.4mm	7.2mm	8.8mm	

<sup>3.</sup> Horizontal FOV on Standard (4:3) sensor format.

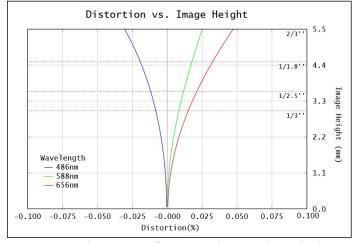


Figure 1: Distortion at the maximum sensor format. Positive values correspond to pincushion distortion, negative values correspond to barrel distortion.

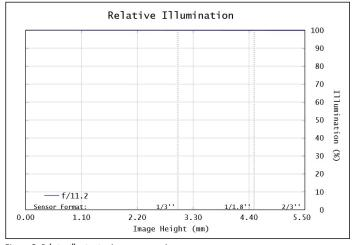


Figure 2: Relative illumination (center to corner)

In both plots, field points corresponding to the image circle of common sensor formats are included. Plots represent theoretical values from lens design software. Actual lens performance varies due to manufacturing tolerances.



MTF & DOF: f/11.2

**WD:** 220mm

**HORIZONTAL FOV: 8.8mm** 



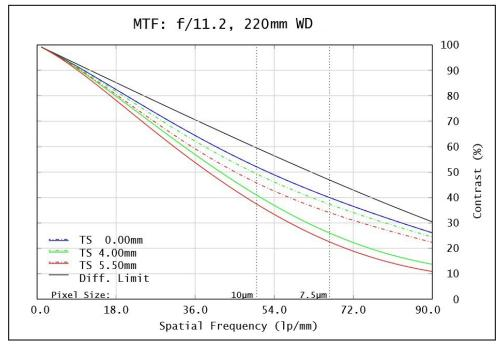


Figure 3: Image space polychromatic diffraction FFT Modulation Transfer Function (MTF) for λ = 486nm to 656nm. Included are the Tangential and Sagittal values for field points on center, at 70% of full field and the maximum sensor format. Solid black line indicates diffraction limit determined by f/#-defined aperture. Frequencies corresponding to the Nyquist resolution limit of pixel sizes are indicated.

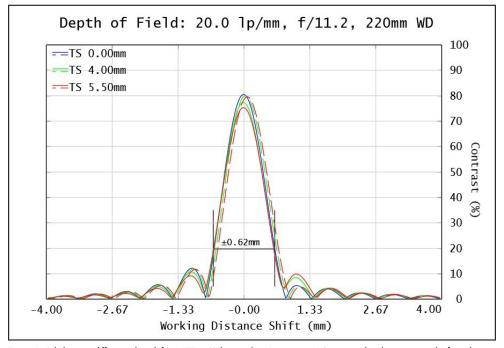


Figure 4: Polychromatic diffraction through-focus MTF at 20 linepairs/mm (image space). Contrast is plotted to two times the focus distance.

Note object spatial frequency changes with working distance.

Plots represent theoretical values from lens design software. Actual lens performance varies due to manufacturing tolerances.

