
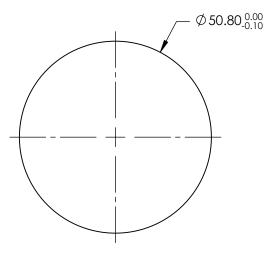
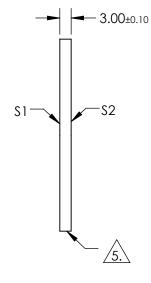
NOTES:

- 1. SUBSTRATE: GERMANIUM
- 2. RoHS: COMPLIANT
- 3. SURFACE S2 TO BE PARALLEL TO SURFACE S1 TO WITHIN < 1 ARCMIN
- COATING (APPLY ACROSS COATING APERTURE) S1& S2: R(AVG) <3.0% FROM 3.0 - 5.0µm

5. FINE GRIND SURFACE







FOR INFORMATION ONLY: DO NOT MANUFACTURE PARTS TO THIS DRAWING

SPECIFICATIONS SUBJECT TO CHANGE WITHOUT NOTICE DIMENSIONS ARE FOR REFERENCE ONLY

SHAPE	S1 PLANO	S2 PLANO]		Edmund Optic	CS ®
SURFACE QUALITY	60-40	60-40		TITLE	WINDOW GERMANIUM 50.8 x 3.0mm 3 - 5µm CTD	
SURFACE ACCURACY @ 10.6µm	λ/20	λ/20	THIRD ANGLE			
CLEAR APERTURE	Ø45.70	Ø45.70				QUEET
BEVEL	PROTECTIVE AS NEEDED	PROTECTIVE AS NEEDED	ALL DIMS IN mm	DWG NO	11866	SHEET 1 OF 1