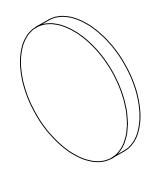
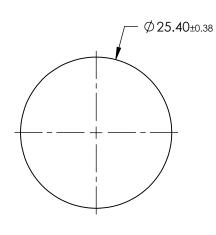
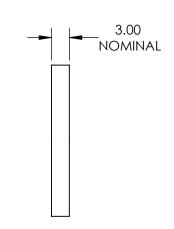
## FOR INFORMATION ONLY: DO NOT MANUFACTURE PARTS TO THIS DRAWING







T A		
		<del>_</del> λ

LONGPASS FILTER

SPECIFICATIONS SUBJECT TO CHANGE WITHOUT NOTICE DIMENSIONS ARE FOR REFERENCE ONLY

REV. 001	\$1	S2	
SHAPE	PLANO	PLANO	
SPECTRAL TRANSMITTANCE t <sub>ip</sub> (%)	92	92	
PASSBAND LIMIT 1 λ <sub>p1</sub> (nm)	550	550	
CUT-OFF POSITION $\lambda_c$ (nm)	475±6	475±6	
STOPBAND LIMIT λ <sub>s</sub> (nm)	410	410	
WAVELENGTH	VIS	VIS	
BEVEL	PROTECTIVE AS NEEDED	PROTECTIVE AS NEEDED	

		e	<b>Edmund Optics</b> ®		
THIRD ANGLE PROJECTION		TITLE	Ø25.4mm, SCHOTT GG-475 LONGPASS FILTER		
ALL DIMS IN	mm	DWG NO	46057	SHEET 1 OF 1	