## TECHSPEC® SILVER SERIES TELECENTRIC LENS

#56-675 • 175mm WD • 0.16X

Our TECHSPEC® Silver Series Telecentric Measuring Lenses offer a compact, cost-effective solution for replacing standard fixed focal length lenses. Telecentric lenses are ideal for both on-line and offline machine vision production environments that require accurate measurements. Edmund Optics® has designed this series of machine vision lenses to specifically replace lenses that give inaccurate or inconsistent readings. Telecentric lenses correct perspective errors that yield variations in magnification through the depth of field.



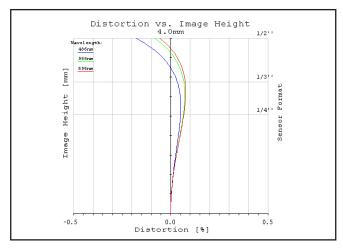
Primary Magnification:	0.16X			
Working Distance <sup>1</sup> :	177mm +/- 3mm			
Depth of Field <sup>2</sup> :	±19.7mm at f10 (20% @ 20 lp/mm)			
Length:	190.8mm			
Filter Thread:	M62 x 0.75			
Max. Sensor Format:	1/2"			
Camera Mount:	C-Mount			

Telecentricity:	<0.1°			
Distortion:	<0.3%			
Resolution <sup>2</sup> :	>40% @ 40 lp/mm			
Aperture (f/#):	f/6 - closed, lockable			
Object Space NA:	0.008			
Number of Elements (Groups):	8 (6)			
AR Coating:	425 - 675nm BBAR			
Weight:	416g			

Sensor Size	1/4"	1/3"	1/2.5"	1/2"	1/1.8"	2/3"	1"	4/3"
Field of View <sup>3</sup>	22.5mm	30.0mm	35.6mm	40.0mm	N/A	N/A	N/A	N/A

1. From front of housing 2. Image space MTF contrast 3. Horizontal FOV on standard 4:3 sensor format







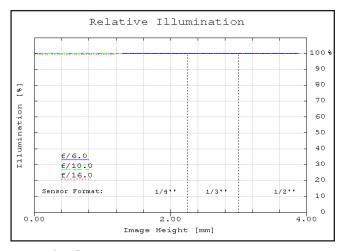


Figure 2: Relative illumination (center to corner)

In both plots, field points corresponding to the image circle of common sensor formats are included. Plots represent theoretical values from lens design software. Actual lens performance varies due to manufacturing tolerances.



## TECHSPEC® SILVER SERIES TELECENTRIC LENS

#56-675 • 175mm WD • 0.16X

MTF & DOF: f/6.0

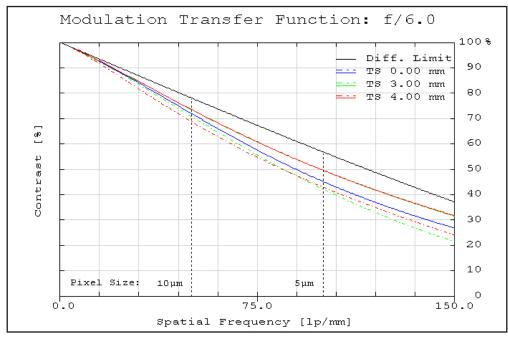


Figure 3: Image space polychromatic diffraction FFT Modulation Transfer Function (MTF) for  $\lambda = 486$ nm to 656nm. Included are Tangential and Sagittal values for field points on center, at 70% of full field and at the maximum sensor format. Solid black line indicates diffraction limit determined by f/#-defined aperture. Frequencies corresponding to the Nyquist resolution limit of pixel sizes are indicated.

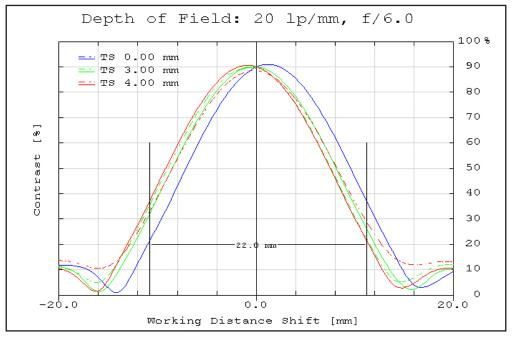


Figure 4: Polychromatic diffraction through-focus MTF at 20 linepairs/mm (image space). The depth of field at the maximum sensor format for the plotted frequency and f/# at 20% contrast is indicated by the measurement bars.

Plots represent theoretical values from lens design software. Actual lens performance varies due to manufacturing tolerances.



## TECHSPEC® SILVER SERIES TELECENTRIC LENS

#56-675 • 175mm WD • 0.16X

MTF & DOF: f/10.0

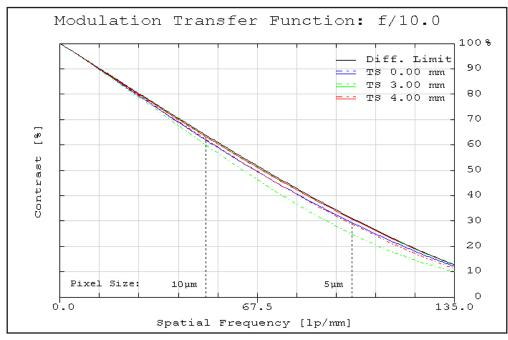


Figure 5: Image space polychromatic diffraction FFT Modulation Transfer Function (MTF) for  $\lambda = 486$ nm to 656nm. Included are Tangential and Sagittal values for field points on center, at 70% of full field and at the maximum sensor format. Solid black line indicates diffraction limit determined by f/#-defined aperture. Frequencies corresponding to the Nyquist resolution limit of pixel sizes are indicated.

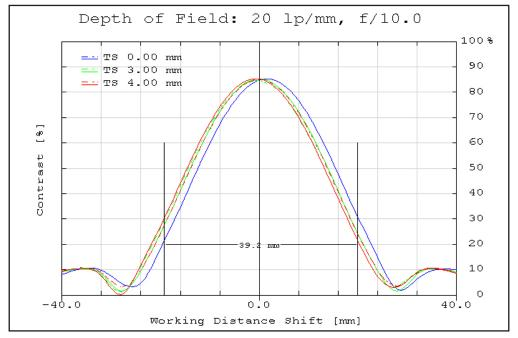


Figure 6: Polychromatic diffraction through-focus MTF at 20 linepairs/mm (image space). The depth of field at the maximum sensor format for the plotted frequency and f/# at 20% contrast is indicated by the measurement bars.

Plots represent theoretical values from lens design software. Actual lens performance varies due to manufacturing tolerances.

